

QuickTrak<sup>™</sup> Intelligent Digital Valve Controller



## CCI – 40 years and counting of innovative severe service actuator technology

- Improved Performance
- High Reliability
- Precise Positioning
- Fast Stroking/Response
- Reduced Maintenance
- Quick Calibration and Tuning



**Before: Antiquated actuation schematic** 



After: Streamlined state-of-the-art QuickTrak™ solution

#### The QuickTrak™ System

CCI's QuickTrak™ system features a pneumatic digital valve controller that combines a microprocessor-based control system and a valve positioning device for dependable pneumatic actuator control for fast stroking and precise valve positioning applications.

#### **Trends in Actuation Technology**

Reliable pneumatic actuation systems have been available for severe service control valve applications for several years; however, using pneumatic actuator technology in valve applications such as turbine bypass, compressor recycle, and process steam posed new performance challenges. These include a need for:

- 1. Very fast stroking speed for relatively long stroke lengths.
- 2. Precise valve stem positioning requiring resolution similar to hydraulic actuators.

The limited flow capacity (Cv) of conventional valve positioners seriously reduces the speed of pneumatic actuators, so complex control schemes were developed using booster relays and quick exhaust valves to move the actuators faster. This solution met the fast stroking needs of the severe service market, but tuning all of the control accessories was tedious and time consuming, and the large number of components reduced overall system reliability. The complicated schematics also led to problems of overshoot and instability and worsened the resolution of the system.

#### CCI's Technological Breakthrough - The Future of Actuation Control

QuickTrak™ is specifically designed to answer the challenges faced by traditional actuators and meet the performance requirements of severe service applications, bringing tomorrow's technology to your process today.

QuickTrak™ Eliminates Mechanical Linkages — CCI's all-in-one total actuation system is free from cumbersome mechanical linkages to make your process more efficient and easier to control. This feature also makes it very simple to install and calibrate without any concern for backlash or linkage breakage. A magneto-restrictive probe, mounted inside the actuator to avoid damage, provides feedback to the controller to ensure highly accurate position.

**QuickTrak™ Offers Remote Mounting Capabilities** — Because QuickTrak™ functions without mechanical linkages, the controller, the direct drive pneumatic positioner module, and the fail-safe module can be easily mounted either on the actuator or remotely.

# "The QuickTrak™ will do for actuation what DRAG® technology did for severe service valves." Stuart Carson, CCI President

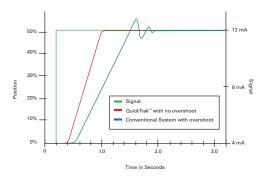


Figure 1: Stroke Speed/Dead Time on Seat QuickTrak™ provides fast stroking with small dead time on seat and no visible overshoot.

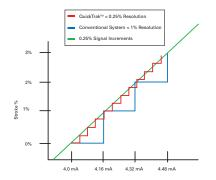


Figure 2: Resolution
QuickTrak™ responds to 0.25% change in input signal, significantly improving process control.

**QuickTrak™ Boasts High Capacity** — The extremely high capacity of this system (roughly 50 times higher than conventional pneumatic positioners) makes it possible to achieve very fast position control without any booster relays. The high capacity spool also provides a stiffer actuator, allowing for control of small increment steps without overshoot.

**QuickTrak<sup>TM</sup> Makes System Tuning a Breeze** — Conventional pneumatic system calibration involves not only positioner calibration, but also tuning of all accessories individually. With QuickTrak<sup>TM</sup>, the controller automatically calibrates and tunes the entire system with an easy user interface, maintaining its calibration between system outages.

QuickTrak<sup>™</sup> Offers Easy Diagnostics — The state-of-the-art digital controller design enables easy communication with the plant's control system and incorporates diagnostic capabilities. The control module is equipped with a PLC to store valve signature information and provide data for valve diagnostics. Communication to the QuickTrak<sup>™</sup> is possible through a conventional 4-20 mA control signal as well as network protocols including HART<sup>™</sup>, Foundation Fieldbus, and Profibus (pending.)

#### QuickTrak™ Provides Unmatched Stroke Speed and Resolution —

QuickTrak<sup>TM</sup> provides a digital pneumatic actuator control system capable of fast stroking speed (less than one second for a valve stroke of 20 inches/500 mm) and very accurate process control through precise stem positioning. Resolution for the system is less than 0.25%, which is comparable to hydraulic actuators and significantly better than the 1% available for actuators with positioners.

#### QuickTrak™ Will Meet Your Performance Needs —

QuickTrak<sup>TM</sup> 's fast stroke and superior resolution and hysteresis allow the unit to be applied on severe service pneumatic actuators that demand fast stroking and precise positioning. CCI's QuickTrak<sup>TM</sup> system covers a wide range of actuator size and stroke length requirements.

**Table 1: Performance Comparison of Various Actuators** 

Valve performance characteristics		Pneumatic piston with positioner and accessories	Pneumatic piston with QuickTrak <sup>™</sup> *	Hydraulic
Dead time on seat		>500 millisecond	<150 millisecond	<100 millisecond
Hysteresis	High Friction	<2.0%	<1.0%	<0.4%
Trystorosis	Low Friction	<1.0%	<0.5%	<0.4%
Resolution &	High Friction	<2.0%	<1.0%	<0.1%
deadband	Low Friction <1.0% <0.25%	<0.25%	<0.1%	

<sup>\*</sup> Resolution and hysteresis characteristics may be limited by valve/actuator combination. Consult factory for details.

## CCI's innovative QuickTrak™ intelligent digital valve controller



	Conventional Pneumatics	Hydraulic	Electro-Hydraulic	QuickTrak <sup>®</sup> Pneumatic*
Improved Performance		X	X	Х
High Reliability	X			Х
Precise Positioning		X	X	Х
Fast Stroking	X	X		Х
Fast Response		X		Х
Reduced Maintenance	X			Х
Quick Calibration and Tuning		X	X	Х
Low Air Consumption		NA	NA	Х
Remote Mounting Capability				х

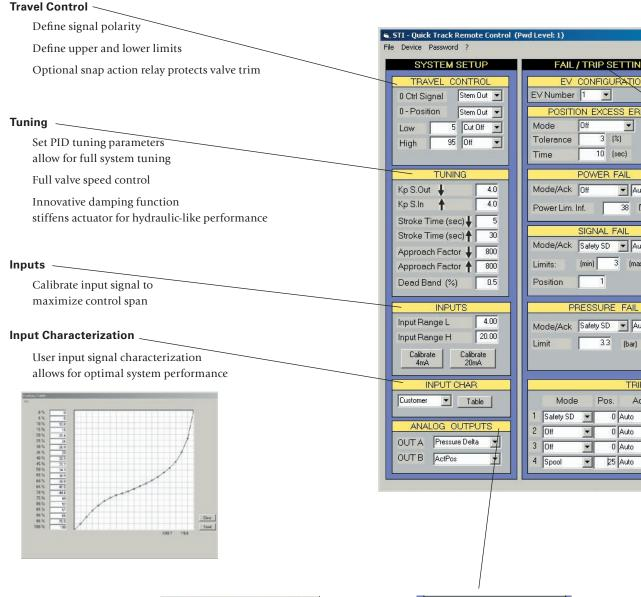
<sup>\*</sup> Only CCI's QuickTrak™ provides hydraulic-like performance in a maintenance free, easy-to-tune actuation solution.

# **QuickTrak**" Intelligent Digital Valve Controller

# Use this checklist to evaluate the benefits of CCI's QuickTrak<sup>™</sup> design

	Benefits	QuickTrak™	Competitors
1	Improves Plant Performance: Reduced dead time on seat, fast stroking with no visible overshoot, low percentage resolution and hysteresis.	<b>✓</b>	
2	<b>Provides Cost-Effective Solution</b> : High-performance pneumatic valve controller with electro-hydraulic performance.	<b>✓</b>	
3	Reduces System Maintenance: Fewer components increase reliability and reduce costly time spent tuning accessories.	<b>✓</b>	
4	Easy System Tuning: QuickTrak <sup>™</sup> controller tunes the whole pneumatic system with easy user interface.	<b>✓</b>	
5	Eliminates Accessories Typically Found in High Performance Pneumatics: Quick exhausts, volume boosters, and lock-up valves are eliminated by high Cv digital positioning system.	✓	
6	Incorporates Integral Electronic Position Feedback: Mechanical linkages are eliminated by probe mounted inside actuator.	<b>✓</b>	
7	<b>Designed Specifically for Severe Service Applications</b> : Optional remote mounting capability allows resistance to temperature and vibration.	<b>✓</b>	
8	Redundant Actuation Control: Provides a simple, highly reliable, redundant actuation control system for critical service nuclear applications.	<b>✓</b>	
9	Integral Programmable Controlled Deceleration and Damping: Controlled valve stroke speed allows for full system protection and control.	<b>✓</b>	
10	Reduces Step Response Time: QuickTrak <sup>™</sup> instantaneously responds to a change in input signals as low as 0.25%.	<b>✓</b>	

#### Superior technology with one-touch tuning



# Password: OK Abort

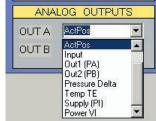
#### **Password Protected**

Secure your system with password protection



#### **Select Communication Mode**

QuickTrak's™ Remote Control software interacts with RS232 and HART™ communication protocol

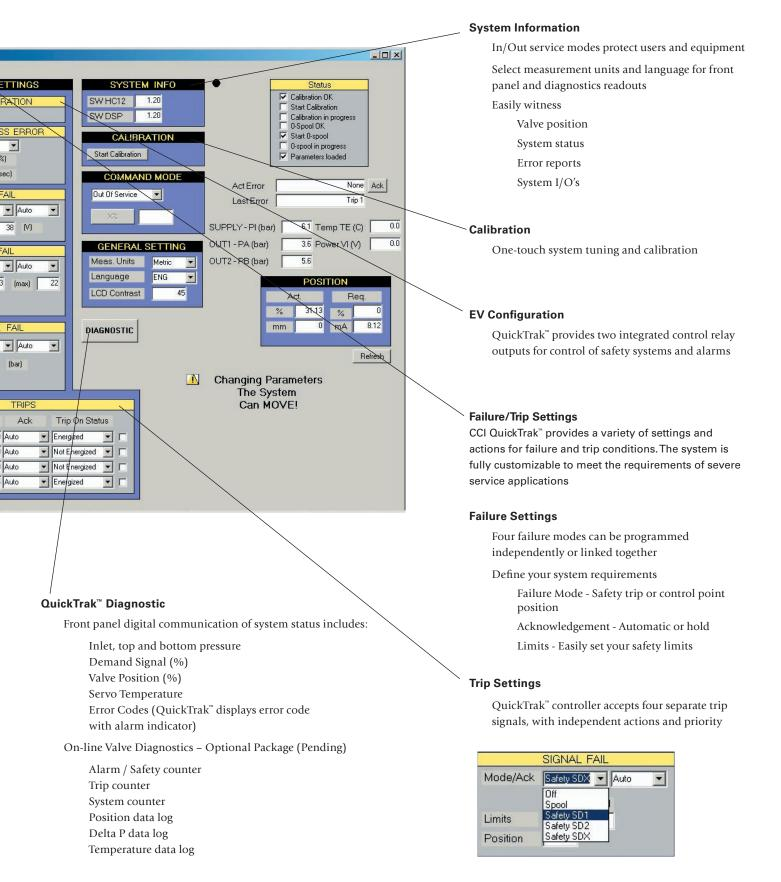


#### **Analog Outputs**

Elect from a list of optional outputs

\*CCI's QuickTrak™ allows for full control of all system tuning and calibration from the front panel. The remote control software is an optional user interface environment.

#### QuickTrak™ is easy to install and built to last



## Designed with flexibility to meet your plant requirements.

#### QuickTrak™ Inputs

Input control signal: Analog 4-20 mA, Hart™
4-20 mA, or Fieldbus (pending)

**Over current protection:** Input circuitry limits current to prevent damage to controller

**Reverse polarity protection:** No damage occurs if loop current reverses

- Power supply: 120 Vac ±10% 50-60 Hz ±5%; 240 Vac ±10% 50-60 Hz ±5%; 120 Vdc ±10% 0.7A; 48 Vdc ±10% 1.5A; 24 Vdc ±10% 3A
- Solenoid trip signal (if applicable): 240 Vac, 110 Vac, 110 Vdc, 24 Vdc
- Air supply: Recommended operating range is 60 psig to 100 psig (4.5 barg to 7.0 barg). Air shall be free of oil, water, and dust; maximum particle size to be 5 microns. Comply with ISA 7.3, PARA.4.1

#### **QuickTrak™ Outputs**

- Analog 4-20 mA position feedback signal; two output signals available
- Hart<sup>™</sup> communication feedback signal optional
- Digital communication for diagnostic package

#### **Controller Type**

Microprocessor-based closed-loop controller receives electric power for electronics and positioning module control.

#### **Actuator Fail Mode Upon Power Supply Failure**

Can be set to user-selected fail position: open, closed, or in-place. The system does not rely on any additional power source like batteries, making it extremely reliable and maintenance free.

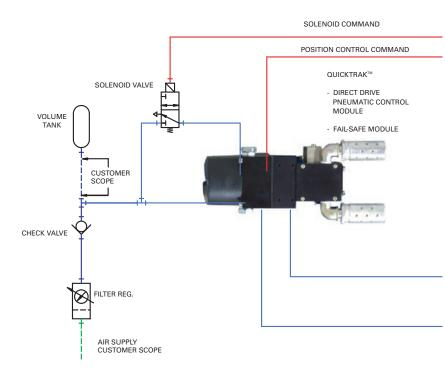


Exhibit: Control schematic for piston actuation with QuickTrak™

#### **Actuator Fail Mode Upon Input Signal Failure**

Controller shutoff input signal: If the input falls below 3 mA or rises above 21 mA, the controller will set the actuator to user-selected fail position: open, closed, or in-place. Fail mode location can be selected at any discrete location between 0% and 100% of the stroke. Once the input signal is re-established within control signal limits, the controller will regain control within a few seconds and position the control valve according to the input signal.

#### **Actuator Fail Mode Upon Air Failure**

Can be set to user-selected fail position: open, closed, or in-place

#### **Steady State Air Consumption**

At (7 barg) 1.6 Nm3/hr

## All agency approvals available Hart-Fieldbus-latest communication technology



#### **Valve System Performance**

## (control valve with low-volume double-acting piston actuator)

- Valve linearity: ISA-S75.13 < 0.1% terminal based
- Valve linearity: ISA-S75.13 < 0.2% zero based
- Valve hysteresis: ISA-S75.13 < 0.4%
- Valve dead band: ISA-S75.13 and IEC 60534-4 < 0.35%</p>
- Valve resolution: ISA-S75.13 < 0.25%
- Valve dead time on seat: < 150 millisecond
- Valve stroke speed: < 1 second (Consult factory for details)</li>

#### **Communication Ports**

- Hart<sup>™</sup> protocol connection
- RS232 DB-9 connection for configuration
- Fieldbus protocol (pending)

#### **Communication Protocols**

- Hart™
- Fieldbus optional (pending)
- Profibus PA optional (pending)

#### **Configuration Interface Options**

- Local push-button communication standard
- Laptop or PDA optional

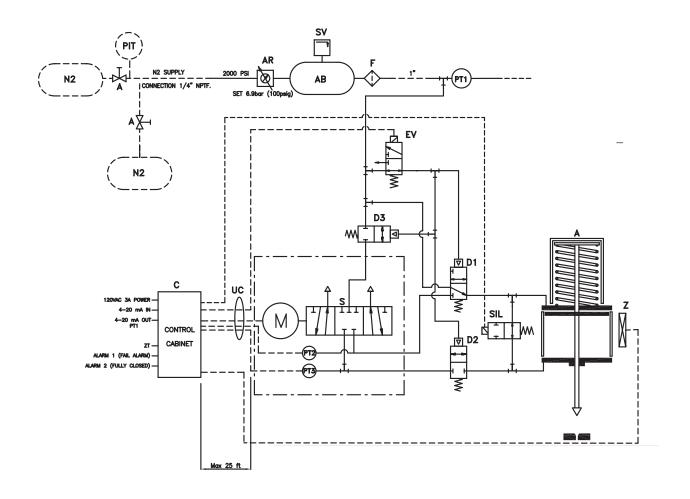
#### **Valve Diagnostics**

PLC provides option to store original valve signature and initiate alerts and alarms. Valve performance can be periodically compared to original valve signature to predict valve performance degradation and recommend preventive maintenance plan option. (Consult factory for details)

#### **Electrical Classifications**

- UL/CSA Ordinary Location IP66 NEMA 4X
- UL Hazardous Locations Explosion Proof Class 1 Division 1, Group B, C, D, enclosure rated NEMA 4X
- CSA Hazardous Locations Explosion Proof Class 1
   Division 1, Group B, C, D, enclosure rated NEMA 4X
- ATEX II 2 G EExd IIC T6/T5 for motor enclosure and II 2 G EExd IIB T6/T5 for controller enclosure, EN 50014:1999, EN 50018:2000

## Replace costly electro-hydraulic actuators with CCI's flexible QuickTrak™ and increase system stability and control



#### Fully Customizable, Zero Bleed, Remote Location Schematic

Motive power nitrogen bottle (1 bottle per year)

Stroke speed (adjustable in both directions)

Closing 4 to 5 minutes

Opening 1.5 seconds

Fail safe

Spring fail open in 30 seconds

Lock up system

Servo valve isolated

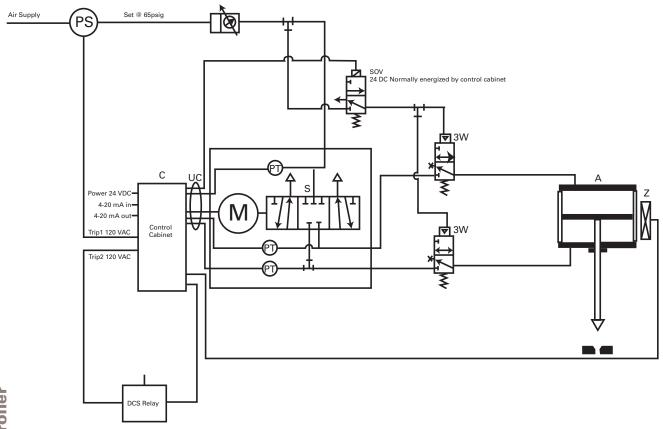
Full pressure on top of cylinder

Bottom cylinder isolated

Remote Mounting 25'

Independent trip signals

# Configure the QuickTrak<sup>™</sup> system to any unique DCS requirement



#### **Custom Engineered Solution with Safety Lockup**

Opening/closing 4-10 seconds

Fail in place schematic

Panel remote mounted controller and servo


Trip 1 controller by QuickTrak™

Trip 2 independent from control room

Control room interlock controlled by QuickTrak's™ energized relay

Remote mounted design protects system from heat and vibration

Custom stroking time protects equipment



Throughout the world, companies rely on CCI to solve their severe service control valve problems. CCI has provided custom solutions for these and other industry applications for more than 80 years.

#### CCI locations worldwide.

#### CCI World Headquarters— California

Telephone: (949) 858-1877 Fax: (949) 858-1878 22591 Avenida Empresa Rancho Santa Margarita, California 92688 USA

#### CCI Austria (Spectris Components GmbH)

Telephone: 43 1 869 27 40 Fax: 43 1 865 36 03 Lembockgasse 63/1 AT-1233 Vienna Austria

#### **CCI China**

Telephone: 86 10 6501 0350 Fax: 86 10 6501 0286 Room 567/569 Office Tower, Poly Plaza 14 Dongzhimen South Avenue Beijing 100027 China

#### CCI FK (Fluid Kinetics)

Telephone: 805 644 5587 Fax: 805 644 1080 2368 Eastman Avenue, Suite 8 Ventura California 93003 USA

## CCI Italy (STI)

Telephone: 39 035 29282 Fax: 39 035 2928247 Via G. Pascoli 10 A-B 24020 Gorle, Bergamo Italy

#### **CCI Japan**

Telephone: 81 726 41 7197 Fax: 81 726 41 7198 4-15-20 Shukunosho Ibaraki City, Osaka 567-0051 Japan

#### **CCI Korea**

Telephone: 82 31 980 9800 Fax: 82 31 985 0552 26-17, Pungmu-Dong Kimpo City Kyunggi-Do 415-070 Korea

## CCI Sweden (BTG Valves)

Telephone: 46 533 689 600 Fax: 46 533 689 601 Box 603 SE-661 29 Säffle Sweden

## CCI Switzerland (Sulzer Valves)

Telephone: 41 52 264 95 00 Fax: 41 52 264 95 01 Im Link 11 P.O. Box 65 8404 Winterthur Switzerland

## Contact us at: info@ccivalve.com

Visit us online for sales and service locations at: www.ccivalve.com

